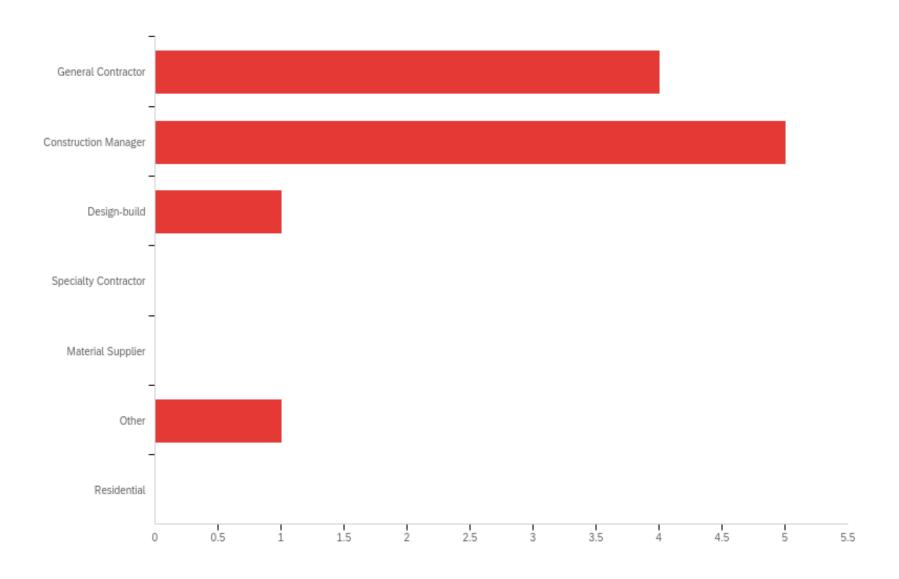
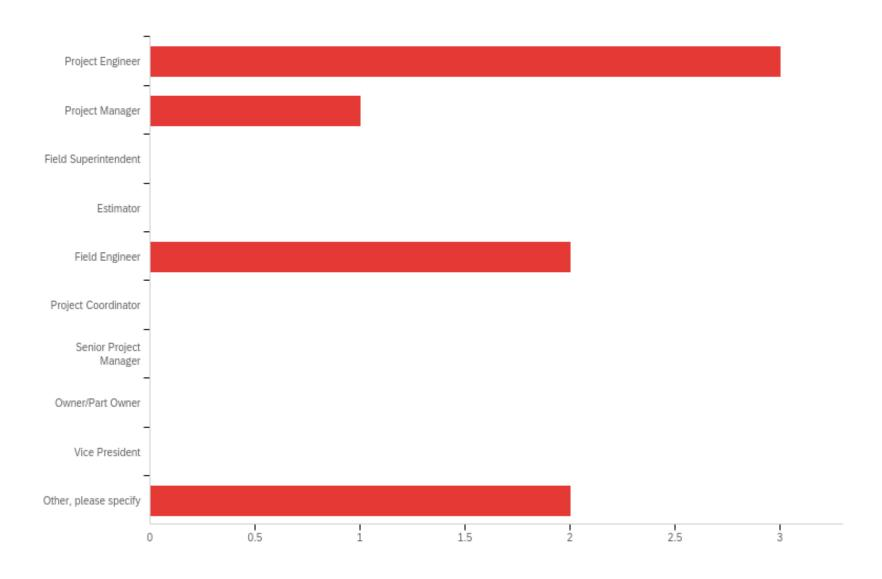
Rinker Alumni Survey - 1 Year (2020) Undergraduate

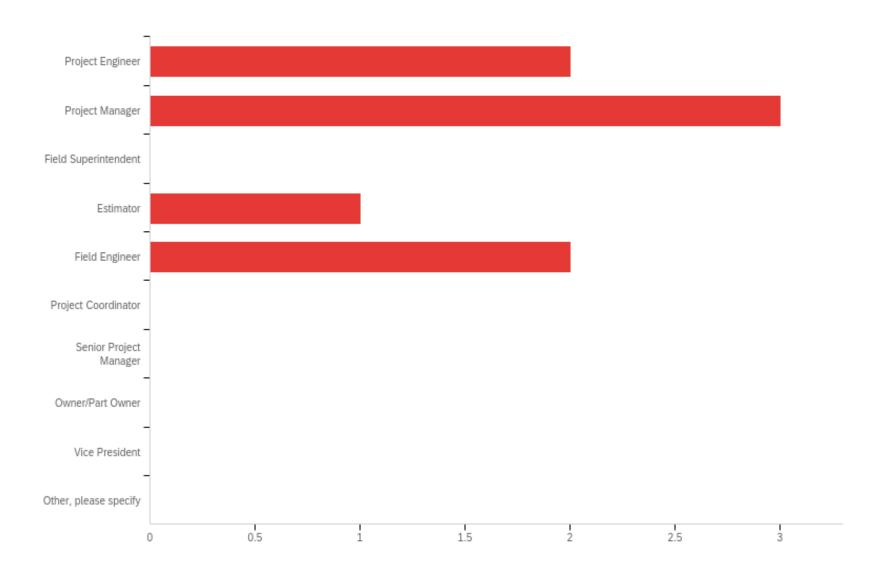
What type of firm best describes your place of employment?



What was your first employment position?



What is your current employment position?



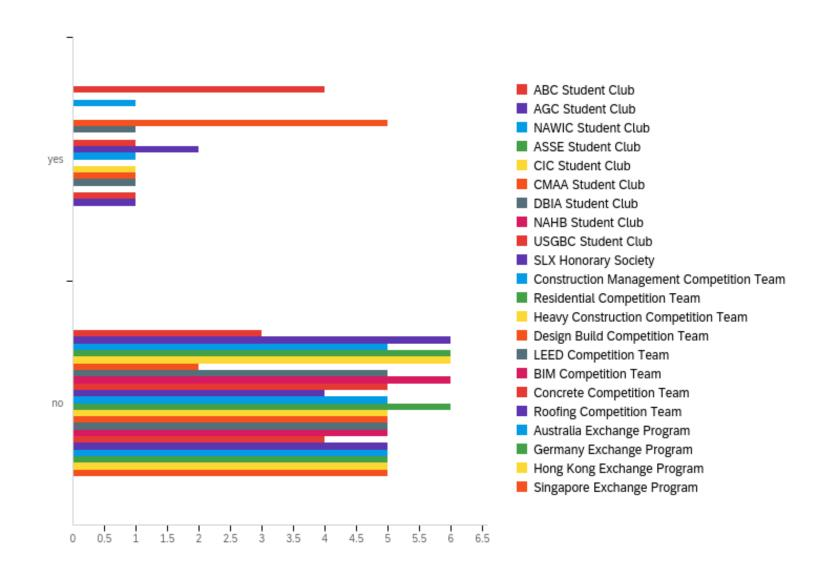
What was your salary upon graduation?

Answer	%
Below \$30,000	0.00%
\$30,001 - \$40,000	0.00%
\$40,001 - \$50,000	0.00%
\$50,001 - \$60,000	12.50%
\$60,001 - \$70,000	50.00%
\$70,001 - \$80,000	37.50%
\$80,001 - \$90,000	0.00%
\$90,001 - \$100,000	0.00%
Over \$100,000	0.00%
Total	100%

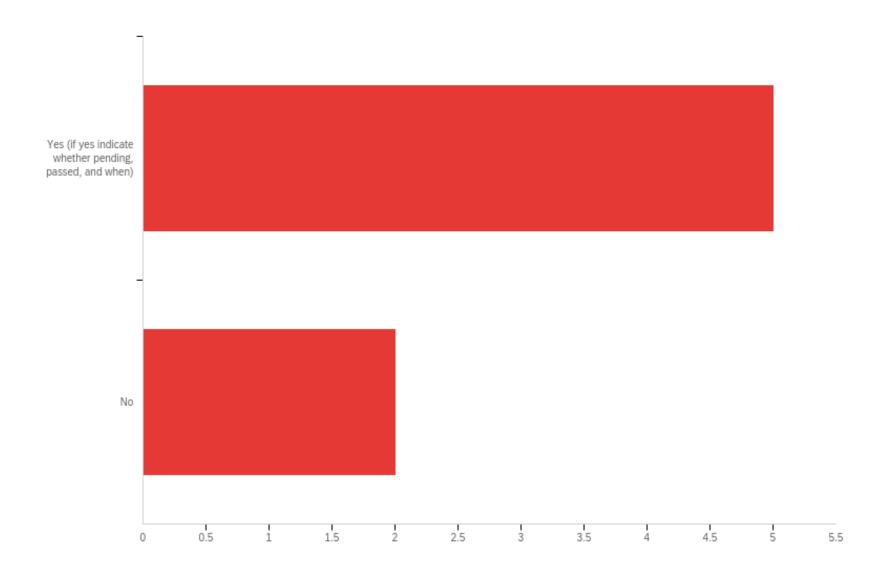
What is your current salary?

Answer	%
Below \$30,000	0.00%
\$30,001 - \$40,000	0.00%
\$40,001 - \$50,000	0.00%
\$50,001 - \$60,000	0.00%
\$60,001 - \$70,000	62.50%
\$70,001 - \$80,000	25.00%
\$80,001 - \$90,000	12.50%
\$90,001 - \$100,000	0.00%
Over \$100,000	0.00%
Total	100%

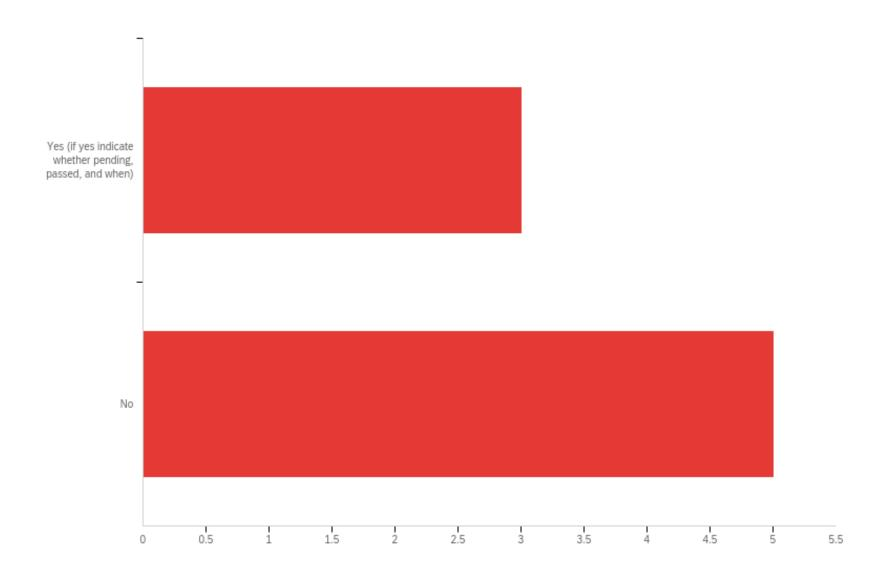
Did you participate in these activities?



Do you plan to take or have you already passed the Florida General Contractors exam?



Do you plan to take or have you already passed the LEED-AP exam?



How well did the Rinker School prepare you for these tasks?

